# Saphir sliders

A range of sliders

combining sturdiness,

comfort and elegance.

BREAK-IN DELAYED BY OVER THREE MINUTES

The combination of laminated glass and a 4-point lock with steel strike plate makes for a reinforced security frame, approved by CNPP (French National Centre for Prevention and Protection).

#### Sturdy and elegant

- Up to 200 kg per leaf.
- Added roller track (polyamide, stainless steel or aluminium) for smooth, durable operation.
- Robustness : opening and closing test up to 20,000 cycles.
- 3 combinations of vertical mullions to optimise the dimensions, with or without roller shutters (to be determined according to wind exposure).

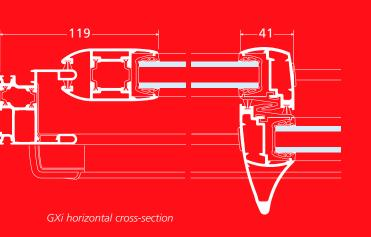
Simple and reinforced interlocking stiles



### Compliance with standards

- Thermal break version approved by French building regulations authority (CSTB).
- Thermally improved products (with or without roller shutters) meet RT2000 thermal insulation. Rating calculated in accordance with Th-Building 2001 regulations, as approved by CSTB.
- Air, Water and windproof in accordance with European standards.
- Acoustic comfort : soundproof up to 34 dB (A).





GXi vertical cross-section

ene.

### Integration of roller shutters

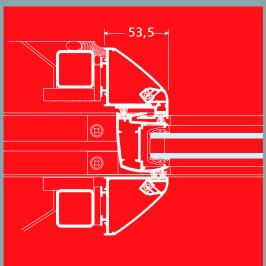
- Traditional shutter in tunnel-type casing.
- Single-block shutter with aluminium or PVC casing.
- Manual or motor-driven operated.
- Casing, side tracks and bottom louver in the same finish as the window.

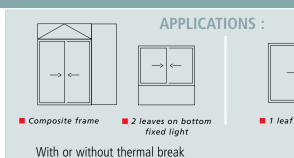
### **Composites frames**


- Compatibility between the Saphir casement and sliders (identical module : 52 mm).
- All types of composite frames using sliding and casement frames.
- Common cladding for sills, flashings and trims.

### Full-access sliding windows

- 1- or 2-leaves, single rail.
- 2- or 4-leaves with two rails (back position of the two leaves on the same side).
- Performance : exceptional air, water and windproofing in accordance with European standards.

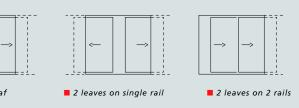






# 





Full-access, traditional only sections





# Saphir sliders

Sliding windows and patio-doors,











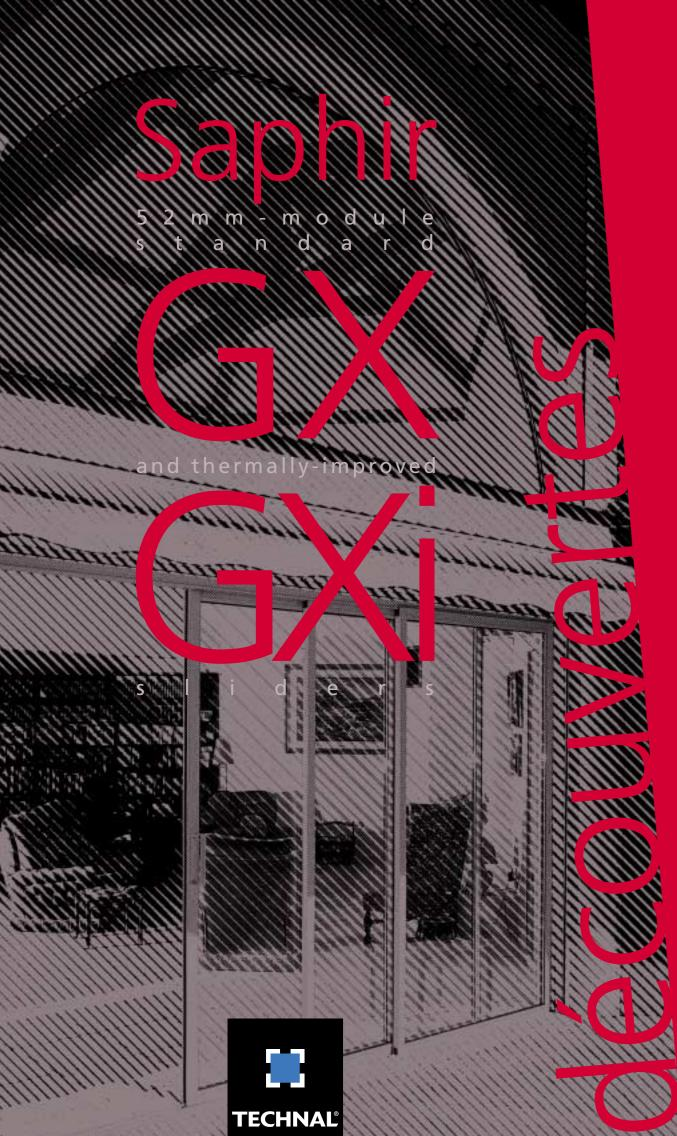
52 mm module







Headquarters : 270 rue Léon Joulin • BP 1209 • 31037 Toulouse cedex 1 • France • Tel +33 (0) 561 312 626 • Fax : +33 (0) 561 312 418 http : //www.technal.fr • e-mail : technalinternational@technal.fr



# TECHN<sub>F</sub>LCAL

#### Description of GX, GXi frames

#### Fixed frame

- Peripheral hollow rails with or without built-in water collector: 2 rails: 52mm module, 3 rails: 101mm module and full-access 1 rail.
- Mitre-cut assembled using self-locating, pin or crimp corner cleats.
- Concealed drainage system via holes in bottom rail with valve deflector.
- Options: grooveless fixed frame, fixed frame with built-in trim, fixed/sub-frame, design fixed frame.

#### Sash

- 33mm transoms and 39mm stiles.
- 41mm reinforced stiles for patio-doors.
- Square-cut assembled using stainless steel screws.
- Double brush gasket with central spline.
- Drainage via holes in bottom rails.
- Options: intermediate transom, separate drip mould and water collectors, sound-proofing gasket.

#### Infill

Marine quality, EPDM, wrap-around gaskets. GX: 6 to 24mm glazing. GXi: 14 to 24mm glazing

#### Rollers

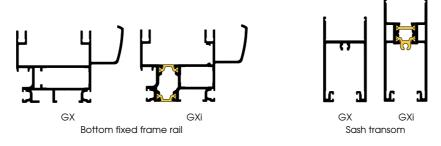
- Rollers with polyamide shell and tyres on needle bearings
- 4 versions: single, double, standard, adjustable.
- Maximum weight per leaf:
- single rollers: 100kgs - double rollers: 200kgs
- 60kgs and 120kgs on polyamide rails.

#### Locks and handles

- 1-point half-moon lock with built-in, semi-automatic handle.
- Thumb pulls (single, double, with key lock, automatic) with separate pull handle option.
- 2- or 3-point locks with handle and key lock or thumb pull with lever lock.

#### Thermal break

- Provided by double, fibre-glass reinforced, polyamide strips crimped onto sections (9mm air gap).
- Central polyamide baffle on interlocking stile provides thermal barrier.



Double roller Maximum leaf weight: 200kgs (120kgs on polyamide rail)



Double roller

Rollers

The second

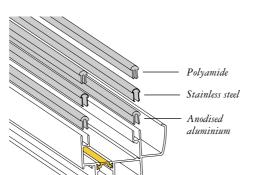
0

Single roller

Single roller

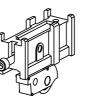
#### **Clip-on roller tracks**

These aluminium, stainless steel or polyamide roller tracks ensure sashes slide perfectly smoothly on even painted rails. They can be easily removed and guarantee the durability of the slider.

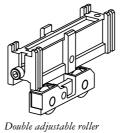




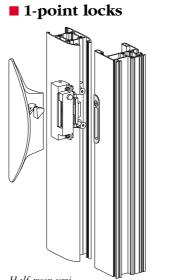
Maximum leaf weight: 100kgs (60kgs on polyamide track)

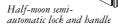


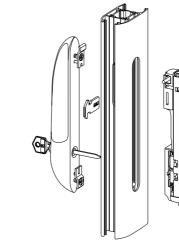
Single adjustable roller





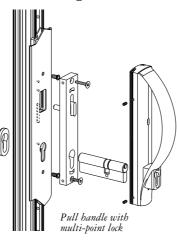


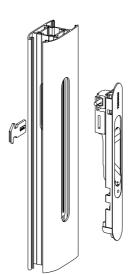




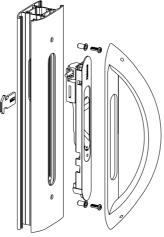
Thumb pull with key lock and handle

■ 2- and 3-point locks

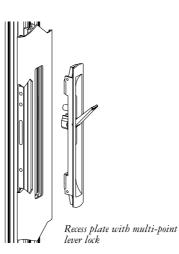


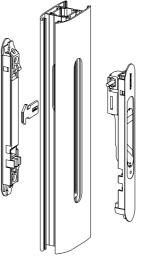


Single thumb pull




Single thumb pull with pull handle





Double thumb pull



Thumb pull

# **PERFORMANCE RATINGS**

GXAir, water and wind performance (A E V)Acoustic performance (2-leaf window, 1480 x 1470)								
Application	H x W (mm)	Classification		Fixed frame	Glazing	R (pink)	R (road)	R (w)
2-leaf window	1420 x 1410	A3 EE VE		Standard	4.12.4	31 dB (A)	29 dB (A)	31 dB
2-leaf patio-door	2250 x 2800	A3 E3 VE		Dooigu	35-20	24 dD (A)	22 dD (A)	34 dB
1-leaf full-access patio-door with baffle	2200 x 1200	A3 EE VE		Design	33-20	34 UD (A)	33 dB (A)	34 UD

#### GXi

Air, water and wind performance (A E V)

Application	H x W (mm)	Classification		
2-leaf window	1420 x 1410	A3 EE VE		
2-leaf patio-door	2250 x 2800	A3 EE VE		

#### Thermal performance

Values from Technical Appraisal 6/98-1223 calculated using Th-K 97 rules

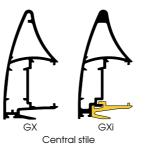
Application	Emissivity	Air gap	K central pane	Kn window	Average day/night U-value (K)				Solar factor
					No shutter	Very high permeabi- lity shutter	Average permeabi- lity shutter	Low per- meability shutter	S (window on inside wall)
2-leaf window 1400 x 1800	Std	12	2.85	3.45	3.03	2.91	2.61	2.42	0.45
	0.20	12	2.03	2.91	2.59	2.49	2.25	2.11	0.42
	0.04	12+Arg	1.30	2.37	2.15	2.08	1.89	1.80	0.34
2-leaf patio-door 2150 x 2100	Std	12	2.85	3.35	2.95	2.83	2.54	2.36	0.50
	0.20	12	2.03	2.75	2.45	2.37	2.14	2.02	0.46
	0.04	12+Arg	1.30	2.16	1.98	1.92	1.75	1.68	0.38

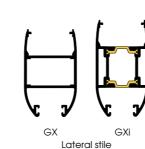
Glazing should be in compliance with the addendum dated May 1998 of DTU 39.

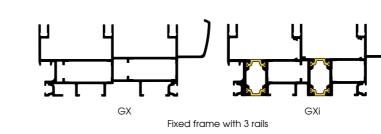
## S

All machining operations on GX and GXi can be carried out using a set of multi-purpose Perfopack® tools.

A series of drill jigs and copy plates are also available for small series.











#### Acoustic performance

(2-leaf window, 1480 x 1470)

Fixed frame	Glazing	R (pink)	R (road)	R (w)	
Standard	4.12.4	30 dB (A)	29 dB (A)	31 dB	
Design	35-20	34 dB (A)	33 dB (A)	34 dB	

### DOCUMENTATION

A technical catalogue and complete set of fabricating drawings are available from your local Technal distributor.



# GX, GXi sliding windows and patio-doors

Saphir is Technal's latest robust, easy-to-slide, elegant range of casement windows and patio-doors. The standard (GX) and thermally-improved (GXi) versions share the same 52mm module, 41mm slim-line central stile, locks, handles and hardware. Saphir suits all installation situations and can be installed quite seamlessly side by side or in the same structure as FX, FXi casement windows.


#### Glazing

- Wrap-around gaskets accommodating 6 to 24mm glazing for GX and 14 to 24mm glazing for GXi.
- Gaskets comprise a slippery area to facilitate glazing
- procedures whilst ensuring a firm hold once in position. • Gaskets are the same on both versions.

#### Locks and handles

- A comprehensive range including:
- half-moon lock with built-in, semi-automatic ergonomic handle;
- thumb pull range (single, double, with key lock, automatic) with separate pull handle option;
- 2- or 3-point locks with pull handle and key lock or with thumb pull lever lock.
- Concealed mountings.
- Same locks and handles for both versions.





Thumb pull lock

Semi-automatic half-moon handle

#### Tests and performance ratings

2-leaf GXi window

- A3 EE VE rating.
- 33dB(A) attenuation of road noise using 35/20 glazing.

• With low emissivity  $(0.20) \frac{4}{12}/4$  glass and an average permeability shutter, average day/night U-value (K) is  $2.25 \text{ W/m}^2 \degree \text{C}$ .





#### Durability

• All four roller models, half-moon and thumb pull locks have been successfully tested to 20,000 cycles.

#### PARTMENT 0 0 U B L С S K S

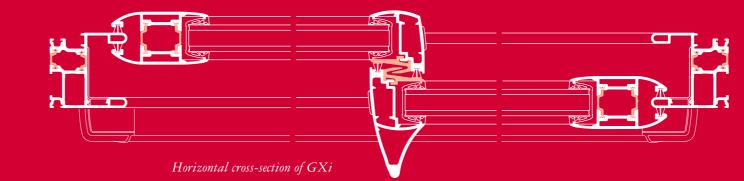









С 0





Central stiles (GX)



#### End seals on water collecting section Smooth sliding system

- Choice of separate slider track on bottom rail in:
- anodised aluminium
- stainless steel
- polyamide.
- Choice of easy-to-remove, standard or adjustable, single or double rollers.
- Durable track and roller system ensure leaves slide smoothly.

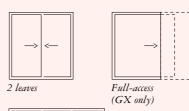
Bottom rail and fixed frame transom (GXi)

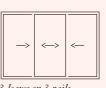
#### R V ATO RIES N S E



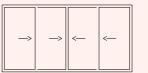




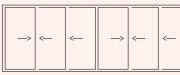




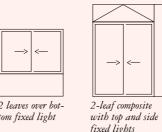
leaves on 3 rail



4 leaves on 2 rails

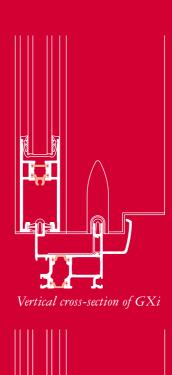


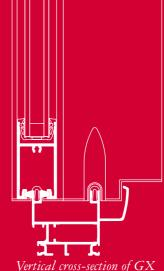
6 leaves on 3 rails











Half-moon semiautomatic lock with built-in handle designed by Technal.

 $\square$  Durability: GX and GXi tested to 20,000 open/close cycles.

 $\blacksquare$  Concealed drainage on fixed frame rail.

Shared accessories and tools for both versions.

■ Wholly compatible with FX, FXi casements

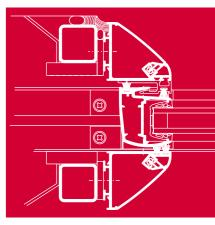
# compositions with FX and FXi

#### Saphir is a range of consistently designed sliders and casements

• GX and GXi sliders have been designed to integrate seamlessly with FX and FXi casements (by juxtaposing fixed frame sections or using single composite mullions and transom) as they have the same 52mm module sections.

• Sliders and casements share the same trims, sills and flashings.





NEW BUILD



2 leaves over bottom fixed light



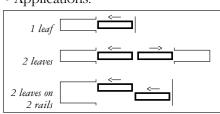
GXi slider with FXi fixed and opening

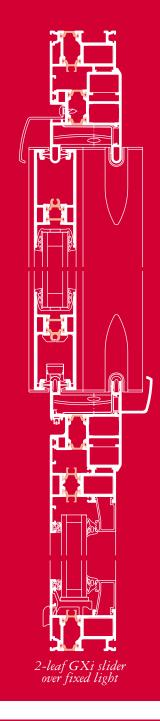
# GX full-access frames

• The full access version has the same advantages and appearance as the basic application.

• These easy-to-manœuvre frames retract as far as possible into partition walls. • There are several fixed frame designs and roller tracks in polyamide, stainless steel or aluminium.

• Exceptional performances: A3 EE VE (for 1-leaf patio-door). • Applications:







2-leaf full-access monorail slider

